
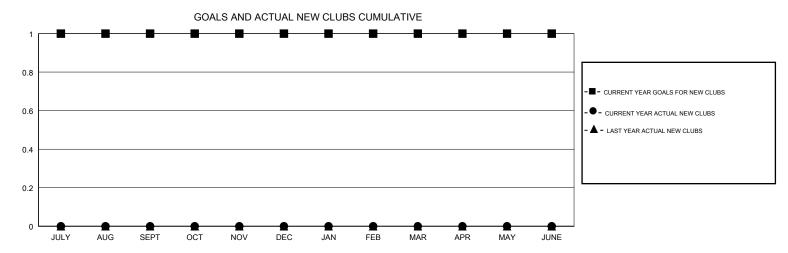


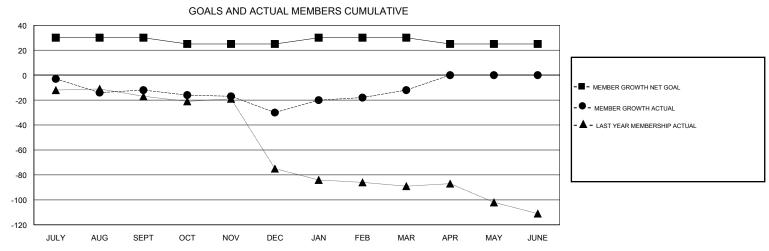
MONTHLY MEMBERSHIP PROGRESS REPORT

District 1 M

Results as of: 03/31/2019







DROPPED CLUBS: 0 DROPPED MEMBERS		40 CLUBS OF 60 ADDED 1 OR MORE NEW MEMBERS	GENDER DISTRIBUTION MALE 1,289 (81.27%) FEMALE 297 (18.73%) Women Percentage Fiscal Year Goal: 10%	
DECEASED	29	CLICK HERE FOR CUMULATIVE MEMBERSHIP DATA	TOTAL FAMILY UNIT MEMBERS	191
CLUB CANCELLED OTHER	0 83		FAMILY MEMBERS PAYING HALF DUES	97
TOTAL	112		DUES	